

HO Structure Kit

NORTHERN LIGHT & POWER

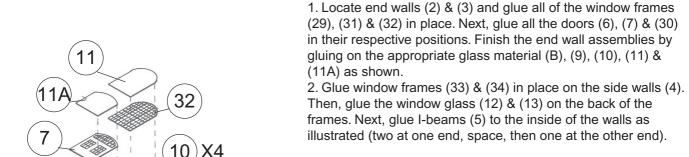
933-3214

Thanks for purchasing this Cornerstone Series® kit. Please read all instructions and study the drawings before starting. All parts are styrene plastic, so use compatible glue. If you wish to decorate your model, use paints for plastic models. With appropriate details and signs, your finished model fits almost any era.

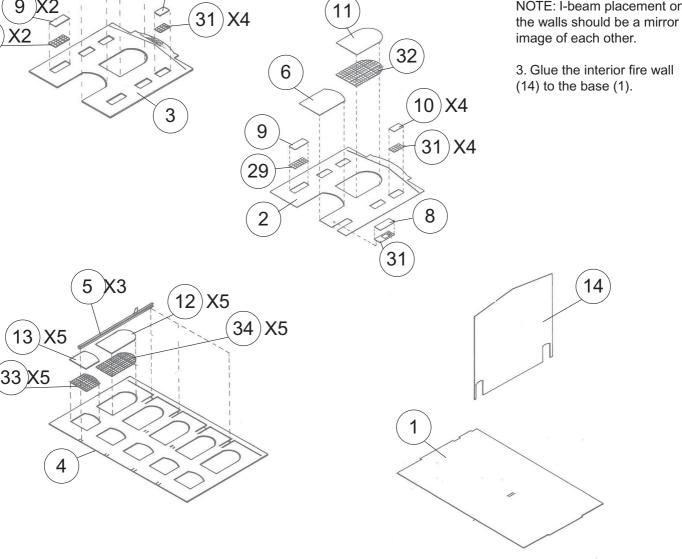
This building is right at home in a big city or small town from the 1880's to the present. The finished model can be used with a large industrial complex, an interurban or streetcar line, or to represent a small area of a modern power plant.

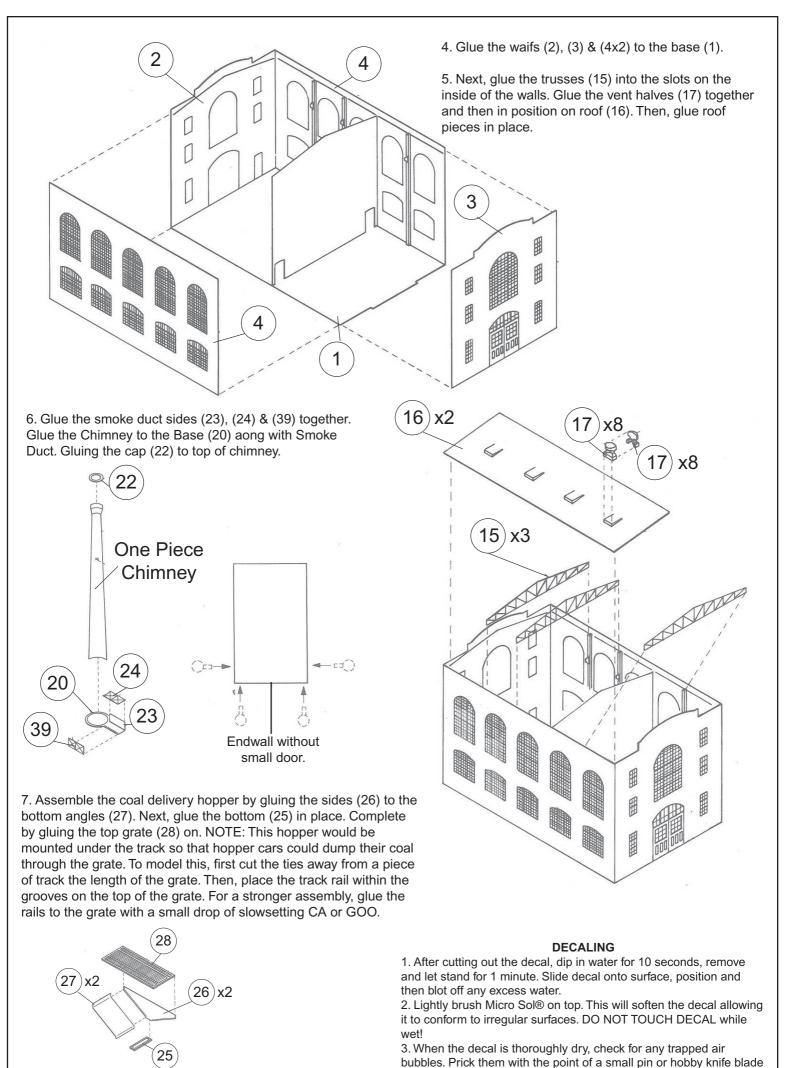
The Powerhouse kit also includes a track-mounted dump pit for coal deliveries, which can be brought in using various types of cars to fit your favorite era. For in-plant switching, many facilities operate their own locos.

See your local hobby dealer, Walthers Latest N&Z Scale Reference book or visit our Web site at www.waltherscornerstone.com for additional accessories to complete your new scene.



NOTE: I-beam placement on the walls should be a mirror image of each other.





and apply more Micro Sol®.